

SPDT, HIGH ISOLATION, SINGLE CONTROL, ABSORPTIVE SWITCH

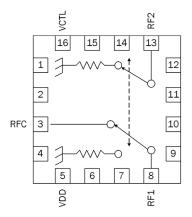
Package: QFN, 16-Pin, 3mmx3mm



Product Description

The RF3025 is a high isolation single-pole double-throw (SPDT) absorptive switch designed for general purpose switching applications requirinng moderate insertion loss and power handling capability. It features single-bit control with operation as low as 3V. This GaAs pHEMT switch is housed in a compact 3 mm, 16-pin, leadless QFN package.





Features

- 10 MHz to 6 GHz Operation
- 0.5dB Insertion Loss at 1GHz
- 1.1dB Insertion Loss at 6GHz
- Terminated Off State
- 58dB Isolation at 1GHz
- 39dBm Isolation at 6GHz
- 3V Minimum Voltage
- 50dBm IP3 at 5V

Applications

- Cellular Handset Applications
- Antenna Tuning Applications
- IEEE802.11b/g WLAN Applications
- Cellular Infrastructure Applications

Parameter	Specification			Unit	Condition
Parameter	Min.	Тур.	Max.	Unit	Condition
Insertion Loss		0.45		dB	Freq=10MHz to 1.0GHz
		0.5	0.8	dB	Freq=1.0GHz to 2.0GHz
		0.55		dB	Freq=2.0GHz to 3.0GHz
		0.8		dB	Freq=3.0GHz to 5.0GHz
		1.1		dB	Freq=5.0GHz to 6.0GHz
Return Loss		18		dB	Freq=10MHz to 1.0GHz, Freq=1.0GHz to 3.0GHz
		13		dB	Freq=3.0GHz to 6.0GHz
Return Loss into Off Port		14		dB	Freq=0.5 GHz to 0.8 GHz
		16		dB	Freq=0.8GHz to 1.0GHz
		17		dB	Freq=1.0GHz to 3.0GHz
		12		dB	Freq=3.0GHz to 6.0GHz
Isolation		58		dB	Freq=0.5GHz to 1.0GHz
	50	52		dB	Freq=1.0GHz to 2.0GHz
		48		dB	Freq=2.0GHz to 3.0GHz
		42		dB	Freq=3.0GHz to 5.0GHz
		39		dB	Freq=5.0GHz to 6.0GHz
P0.1dB		30		dBm	Freq=1.8GHz
IP3		50		dBm	Freq=0.5GHz to 2.5GHz, 1MHz spacing, 10dBm/tone
I _{DD} , Supply Current		200	300	uA	
I _C , Control Current		20		uA	
TON, TOFF		35		nS	50% of VCTRL to 10/90% of RF
TRISE, TFALL		120			10/90% RF

Test Conditions: V_{DD}=5V, 25°C, 50Ω, with application circuit with 100pF DC blocking capacitors



Absolute Maximum Ratings

Parameter	Rating	Unit
Supply Voltage V _{DD}	5.5	V
Control Voltage (V _C)	5.5	V
RF Input Power (on state)	32	dBm
RF Input Power (terminated port)	24	dBm
Operating Temp Range (T _L)	-40 to +85	°C
Storage Temp	-55 to +150	°C
Moisture Sensitivity Level	MSL2	

Caution! ESD sensitive device.

Exceeding any one or a combination of the Absolute Maximum Rating conditions may cause permanent damage to the device. Extended application of Absolute Maximum Rating conditions to the device may reduce device reliability. Specified typical performance or functional operation of the device under Absolute Maximum Rating conditions in our implied.

RoHS status based on EUDirective 2002/95/EC (at time of this document revision).

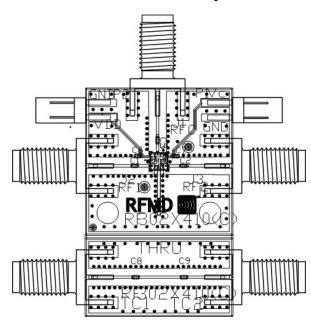
The information in this publication is believed to be accurate and reliable. However, no responsibility is assumed by RF Micro Devices, Inc. ("RFMD") for its use, nor for any infringement of patents, or other rights of third parties, resulting from its use. No license is granted by implication or otherwise under any patent or patent rights of RFMD. RFMD reserves the right to change component circuitry, recommended application circuitry and specifications at any time without prior notice.

Truth Table

v _c	RFC-RF1	RFC-RF2
0	OFF	ON
1	ON	OFF

Logic '0': 0V<V_C≤1.0V Logic '1': 2V<V_C≤5V

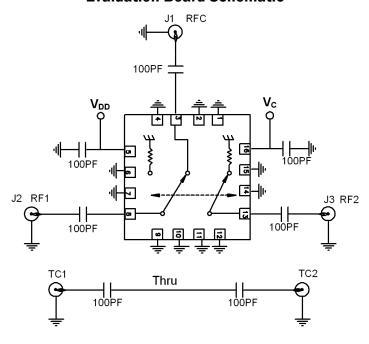
Evaluation Board Layout



All Capacitors are 100 pF



Evaluation Board Schematic

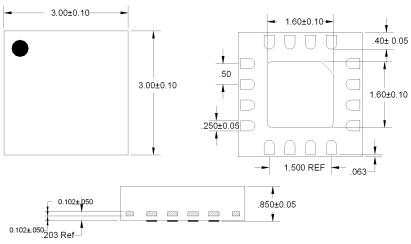




Pin	Function	Description	
1	GND	Ground.	
2	GND	Ground.	
3	RFC	RF Common. External DC Block required.	
4	GND	Ground.	
5	VDD	Supply Voltage.	
6	GND	Ground.	
7	GND	Ground.	
8	RF1	RF Port 1. External DC Block required.	
9	GND	Ground.	
10	GND	Ground.	
11	GND	Ground.	
12	GND	Ground.	
13	RF2	RF Port 2. External DC Block required.	
14	GND	Ground.	
15	GND	Ground.	
16	VC	Control Voltage.	
17	Paddle	Ground.	

Package Drawing

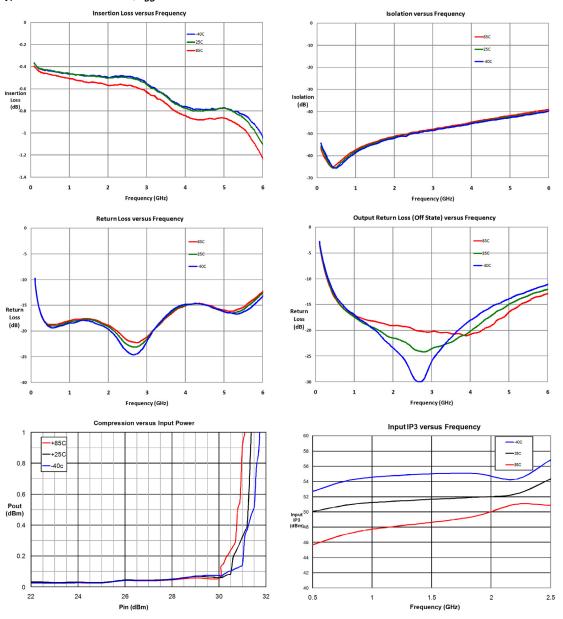
Dimensions in millimeters
Refer to drawing posted at www.rfmd.com for tolerances.





rfmd.com

Typical Performance at 25 °C, V_{DD} =5V



RF3025



Ordering Information

Ordering Code	Description	
RF3025	Sample bag with 25 pieces	
RF3025SR	7" Reel with 100 pieces	
RF3025TR7	7" Reel with 2500 pieces	
RF3025PCK-410	500 MHz to 4000 MHz PCBA with 5-piece sample bag	